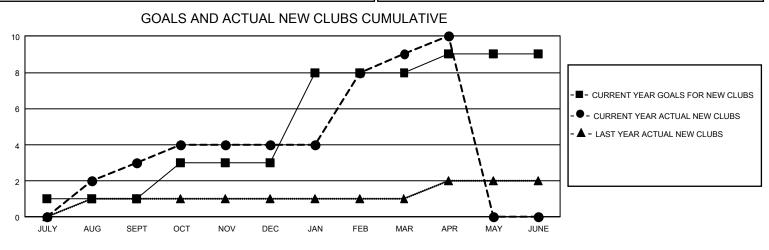


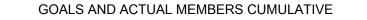
GAT MONTHLY MEMBERSHIP PROGRESS REPORT

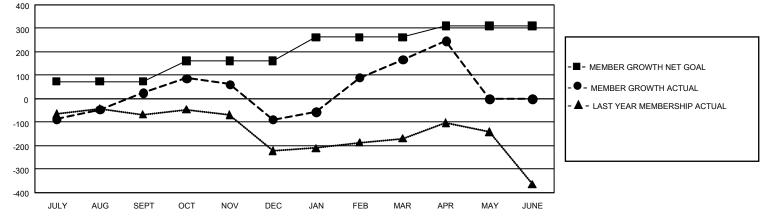
GMT Constitutional Area 4, Group D

REPORT DOES NOT INCLUDE CLUBS IN UNDISTRICTED AREAS.

Clubs				Members			
RESULTS FOR 2023-2024				RESULTS FOR 2023-2024			
QUARTER	NEW CLUB GOAL	NEW CLUBS	DROPPED CLUBS	QUARTER	MBER GROWTH NET GOAL	MEMBER GROWTH ACTUAL	DROPPED MEMBERS ACTUAL (including transfers)
JULY/AUG/SEPT	г 3	3	5	JULY/AUG/SEPT	74	218	179
OCT/NOV/DEC	6	1	0	OCT/NOV/DEC	87	141	243
JAN/FEB/MAR	15	5	3	JAN/FEB/MAR	101	336	61
APR/MAY/JUNE	3	1	0	APR/MAY/JUNE	48	100	16







DROPPED CLUBS: 8		155 CLUBS OF 271 ADDED 1 OR MORE NEW MEMBERS	GENDER DISTRIBUTION		
			MALE	2,242 (40.18%)	
l			FEMALE	3,336 (59.78%)	
DROPPED MEMBERS			NON BINARY	0 (0.00%)	
DECEASED	25		PREFER NOT TO ANSWER	2 (0.04%)	
CLUB CANCELLED	48		TOTAL FAMILY UNIT MEMBERS	s 909	
OTHER 426 TOTAL 499		CLICK HERE FOR CUMULATIVE MEMBERSHIP DATA	FAMILY MEMBERS PAYING HALF DUES 479		